Dear Open Institute team,

This pdf show some proposal for the graphic style update.

Normally a deep study is done before doing any graphic suggestions. For know these are more intuitive and base on the brief conversations had.

The idea is to see how these lines of design sit with you and take a few choices of what direction you want to go from here.

Please have a look at this pdf and hopefully we can meet before I leave on Wednesday morning.

Much gratitude and let know your thoughts.

Miguel

Exploration

The current logo has some issues. First, it doesn't endures the test of different sizes. When it is small we lose elements of it (like the star and the circular waves). It will very rare that we see the logo on its own on a large size. All if not most of its elements most still be recognized when made small.

Also, I feel is lacking strength. For example, next to the black letters OI (which is how its displayed in the website), the eyes go to the letters the graphic become secondary. It could be simplified. We don't need that amount of lines to say the same thing. Or we could unite the OI black letters with the logo into one. The symbol itself echos the letters, let's make that more obvios.


With this in mind I made a round of sketches to find stronger shapes. Most of these versions play with the concept of the OI letters. Some include the center star and radiation waves.

From these drawings I took a few that felt had potential and vectorized to see how the work as a silhouette. How the work in black against white let us know if the shapes will work in color.


Afterwards, I added some fonts to see how they would work in a complete logo. All fonts here are Google fonts which are free to use. There are a few different styles that convey different feelings. The shapes could later be matched to select final fonts to integrate them better, they would need refinement.

Then I moved on to color schemes, and then a few proposals on how would these be applied to layouts. These layouts are very simple at the moment, they intend to give just a taster of the logo, fonts, and colors being to work together.

All the drawings



All the drawings



Vectors

А В Original 9 10

Vectors

В Original 11 12

Font Options

Open Institute

Forma Extra Bold

abcdefghijklmnopqrstuvwxyz / ABCDEFGHIJKLMNOPQSTUVWXYZ

Variations: Extra Light, Light, Extra Light Italic, Light Italic, Regular, Italic, Medium, Medium Italic, Extra Bold, Black, Bold, Bold Italic, Extra Bold Italic, Black Italic.

^{f2} Open Institute

Aleo Bold

abcdefghijklmnopqrstuvwxyz / ABCDEFGHIJKLMNOPQSTUVWXYZ

Variations: Light, Light Itlaic, Regular, Italic, Bold, Bold Italic

Open Institute

f3

f5

Bitter Extra Bold

abc defghijklm nop qr stuvwxyz/ABCDEFGHIJKLMNOPQSTUVWXYZ

Variations: Extra Light, Thin, Extra Light Italic, Thin Italic, Light, Light Italic, Regular, Italic, Medium, Medium Italic, Semibold, Semibold Italic, Bold, Bold Italic, Extra Bold Italic, Black, Black Italic.

^{f4} Open Institute

Martel Sans Extra Bold

abcdefghijklmnopqrstuvwxyz / ABCDEFGHIJKLMNOPQSTUVWXYZ

Sans Variations: Extra Light, Light, Regular, Semibold, Bold, Extra Bold, Black, Serif Variations: Ultralight, Light, Regular, Demibold, Bold, Extrabold, Heavy.

Open Institute

Merriweather Sans Bold

abcdefghijklmnopqrstuvwxyz / ABCDEFGHIJKLMNOPQSTUVWXYZ

Sans Variations: Light, Light Italic, Regular, Italic, Medium, Medium Italic, Semibold, Semibold Italic, Bold, Bold Italic, Extrabold, Extrabold Italic.

Serif Variations: Light, Light Italic, Regular, Italic,
Bold, Bold Italic, Black, Black Italic.

Open Institute

Montserrat Bold

abcdefghijklmnopqrstuvwxyz / ABCDEFGHIJKLMNOPQSTUVWXYZ

Variations: Thin, Thin Italic, Extra Light, Extra Light Italic, Light, Light Italic, Regular, Italic, Medium, Medium Italic, Semibold, Semibold Italic, Bold, Bold Italic, Extra Bold, Extra Bold Italic, Black, Black Italic.

Font Options

Open Institute

Philospher Bold

abcdefghijklmnopqrstuvwxyz / ABCDEFGHIJKLMNOPQSTUVWXYZ

Variations: Regular, Italic, Bold, Bold Italic.

68 Open Institute

Play Fair Extra Bold

abcdefghijklmnopqrstuvwxyz / ABCDEFGHIJKLMNOPQSTUVWXYZ

Variations: Regular, *Italic*, Medium, *Medium Italic*, Semibold, *Semibold Italic*, Bold, *Bold Italic*, Extra Bold, *Extra Bold Italic*, Black, *Black Italic*.

Open Institute

f9

Vollkron Extabold Italic

abcdefghijklmnopqrstuvwxyz/ABCDEFGHIJKLMNOPQSTUVWXYZ

Variations: Regular, Italic, Medium, Medium Italic, Semibold, Semibold Italic, Bold, Bold Italic, Extra Bold, Extra Bold Italic, Black, Black Italic.

Open Institute

Pt Serif Bold

 $abc defghijklm nop qr stuvw xyz \, / \, ABCDEFGHIJKLM NOP QSTUVW XYZ$

Variations: Regular, Italic, Bold, Bold Italic.

Open Institute

Red Hat Display Black

abcdefghijklmnopgrstuvwxyz / ABCDEFGHIJKLMNOPQSTUVWXYZ

Variations: Light, Light Italic, Medium, Semibold, Bold, Extrabold, Black, Light Italic, Italic, Medium Italic, Semibold Italic, Bold Italic, Extrabold Italic, Black Italic.

Open Institute

Roboto Slab ExtaBold

abcdefghijklmnopgrstuvwxyz / ABCDEFGHIJKLMNOPQSTUVWXYZ

Variations: Extra Thin, Thin, Regular, Medium, Semibold, Extra Bold, Black, Light, Bold. / NOTE: this fonts also has a sanserif version handy.

Some mixes next to the original

Note: these versions would netter better integration between shapes and fonts.

V1




Open Institute

v2





 $\sqrt{3}$



Open Institute

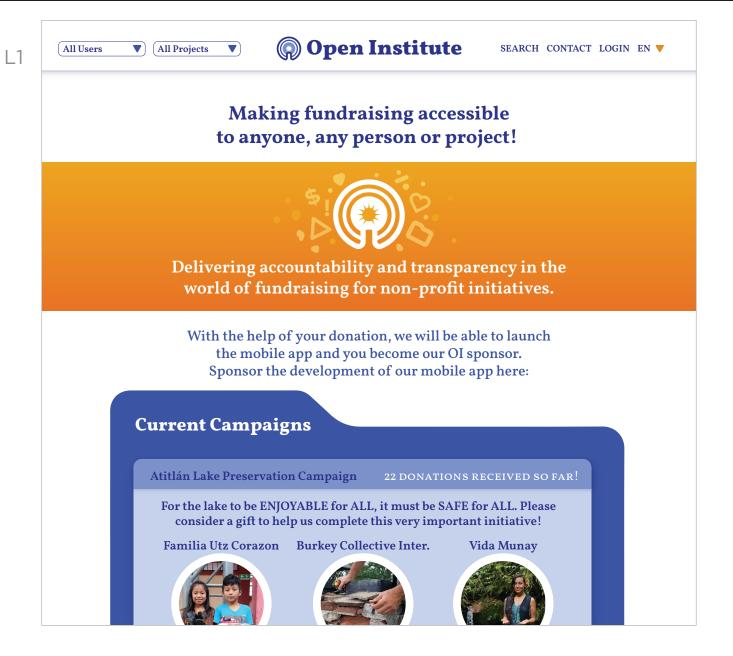


Color Schemes

As talked with Alexander, I am staying in the area of darker blues (adding some purples too); not sure yet how colorful you want to go.



Layouts Website

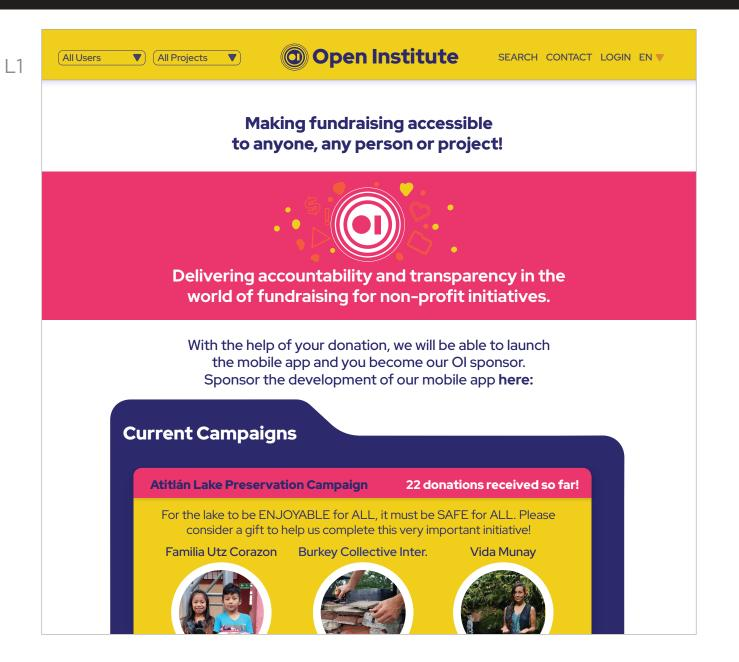





Using:

- Logo 10D
- Font F9
- Color Scheme C2

Layouts Website





Using:

- Logo 10D
- Font F11
- Color Scheme C6

Looking forward to see what you guys think of these :).

Much love and gratitude.

Miguel

www.migueldelara.com hello@migueldelara.com Whatsapp/Signal/Telegram +447596470484

Insta: grandchildofthemoon